Commander Kevin M. Lanni Providence Police Department 325 Washington Street Providence, RI 02903

email: klanni@providenceri.gov

401-413-9319



TO: Providence External Review Authority

FROM: Commander Kevin M. Lanni

DATE: July 1st, 2023

CC: Council President Rachel Miller

SUBJECT: Providence Community – Police Relations Act 4th Quarter Report 2022-2023

The briefing report addresses the following requirements under:

Subsection (i) Complaints received by the Office of Professional Responsibility Ordinance 18 1/2-4(i)

C. "Complaints received by the Office of Professional Responsibility involving alleged violations of one or more provisions of this section."

On 5-4-23, a female filed a complaint stating she was pulled over because her vehicles windows are tinted, and her vehicle was searched with no explanation. OPR investigation and review of BWC revealed each claim made by the complainant was disproved. Further, the complainant did not return calls or emails from OPR.

On 5-13-23, a female filed a complaint stating her 4th amendment rights were violated during a traffic stop, and the officer violated the Racial Profiling act. Investigation and review of BWC reveals the vehicle was stopped for a traffic violation. Upon the vehicle stopping, the complainant tried to flee the stop and was detained by officers. A female officer was called to the scene to perform a pat down search of the female for officer safety.

On 5-26-23 a male filed a complaint stating he was pulled over and his car was illegally searched. Investigation reveals the vehicle operated by the complainant was the subject of several broadcasts by the Providence Communications Department. The vehicle was involved in an incident involving a firearm in the City of Boston.

On 5-30-23, a male subject filed a complaint that he was racially profiled, and his car was illegally searched. This case is still under investigation and will proceed to a formal civilian complaint hearing.

Subsection (ii)

G.O.'s 4th Quarter Report for policies that were revised, reissued and/or new from

April 1st – June 30th, 2023, entered into PowerDMS:

410.01 – Central Records Systems

240.03 - Line-of Duty Deaths and Serious Injuries

300.01- Use of Force

330.03 – Search & Seizure

38008 – First Amendment Activities

510.03 – Limited English Proficiency

400.02 -Effective Communication with

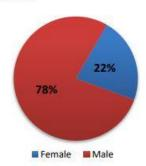
Subsection (iii)

${\bf Traffic\ Stop\ Surveys-Drivers\ Details\ and\ Outcomes-Vehicles\ Searched:}$



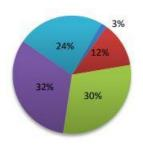
Traffic Stop Surveys FY 22-23 4th Quarter (CY 2023 Q2) Driver Details and Outcomes

Gender of Driver			
Race of Driver	Female	Male	Total
Asian/PI/EI	7	33	40
Black Hispanic	47	248	295
Black Non-Hispanic	130	589	719
White Hispanic	164	605	769
White Non-Hispanic	184	386	570
Total	532	1861	2393



Race of Driver	Stops	% ttl
Asian/PI/EI	40	2%
Black Hispanic	295	12%
Black Non-Hispanic	719	30%
White Hispanic	769	32%
White Non-Hispanic	570	24%
Total	2393	100%





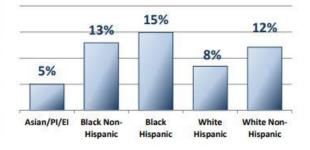
Age of Driver		1					10.00		
	20 &						71 &		
	Under	21 - 30	31 - 40	41 - 50	51 - 60	61 - 70	Above	N/A	Total
Female	40	200	146	72	54	14	4	2	532
Asian/PI/EI	2	1	4	0	0	0	0	0	7
Black Hispanic	1	24	9	7	6	0	0	0	47
Black Non-Hispanic	11	56	28	16	15	4	0	0	130
White Hispanic	15	60	42	26	15	3	3	0	164
White Non-Hispanic	11	59	63	23	18	7	1	2	184
Male	172	715	489	247	145	72	18	3	1861
Asian/PI/EI	4	13	5	7	1	2	1	0	33
Black Hispanic	33	108	61	25	16	4	1	0	248
Black Non-Hispanic	52	232	167	77	39	20	1	1	589
White Hispanic	65	244	151	80	45	15	5	0	605
White Non-Hispanic	18	118	105	58	44	31	10	2	386
Total	212	915	635	319	199	86	22	5	2393
	0%	0%	0%	0%	0%	0%	0%		



Traffic Stop Surveys FY 22-23 4th Quarter (CY 2023 Q2) Driver Details and Outcomes

Outcome of Stop							
	Arrest Driver	Arrest Passenger	M/V Citation	N/D	No Action	Warning	Total
Female	8	4	331	0	43	146	532
Asian/PI/EI	0	0	4	0	2	1	7
Black Hispanic	0	0	26	0	1	20	47
Black Non-Hispanic	1	4	72	0	12	41	130
White Hispanic	1	0	130	0	7	26	164
White Non-Hispanic	6	0	99	0	21	58	184
Male	90	28	704	3	269	767	1861
Asian/PI/EI	0	1	18	0	3	11	33
Black Hispanic	9	3	81	0	38	117	248
Black Non-Hispanic	24	6	140	0	100	319	589
White Hispanic	26	7	294	3	90	185	605
White Non-Hispanic	31	11	171	0	38	135	386
Total	98	32	1035	3	312	913	2393

Vechicle Search		[1078]	
	No	Yes	Total
Female	517	15	532
Asian/PI/EI	7	0	7
Black Hispanic	47	0	47
Black Non-Hispanic	126	4	130
White Hispanic	164	0	164
White Non-Hispanic	173	11	184
Male	1603	258	1861
Asian/PI/EI	31	2	33
Black Hispanic	204	44	248
Black Non-Hispanic	500	89	589
White Hispanic	540	65	605
White Non-Hispanic	328	58	386
Total	2120	273	2393



Ex. If 100 stops of Asian drivers results in 10 searches then 10% of Asian drivers are searched